

Product Code . EL-GC-10125

Pressure and Winds Chart

Description

Pressure and Winds Chart

Description:-

Size 70 x 100 cms.

Each chart is printed in natural colours.

Fitted with first quality plastic rollers at top and bottom.

Vertical and horizontal Air circulation.

Showing Pressure zones.

Cyclones, Anti-cyclones, July and January Monsoons, Tropical cyclones, Pressure belts & Trade Winds.




Printed in multicolour on 80 gsm map litho paper.

Laminated with hot seal polyester film on both sides.

Available in English & Hindi combined.

{ "@context": "https://schema.org/", "@type": "Product", "name": "Pressure and Winds Chart", "image": "http://www.educational-equipments.com/images/catalog/product/1483301785PressureandWindsChart.jpg", "description": "Pressure and Winds Chart Description:- Size 70 x 100 cms. Each chart is printed in natural colours. Fitted with first quality plastic rollers at top and bottom. Vertical and horizontal Air circulation.

Showing Pressure zones. Cyclones, Anti-cyclones, July and January Monsoons, Tropical cyclones, Pressure belts & Trade Winds. Printed in multicolour on 80 gsm map litho paper. Laminated with hot seal polyester film on both sides. Available in English & Hindi combined.", "brand": "Educational Lab Equipments", "sku": "5", "gtin8": "5", "gtin13": "5", "gtin14": "5", "mpn": "5", "aggregateRating": { "@type": "AggregateRating", "ratingValue": "5", "bestRating": "5", "worstRating": "0", "ratingCount": "5" }}

Educational Lab Equipments,
#449, HSIIDC, Industrial Area, Saha, Haryana
Direct Contact Details  +91-98173-19615  sales@educational-equipments.com
 www.educational-equipments.com