

Product Code . EL-EM-10224




Skin Block Model

Description

Skin Block Model

Educational Lab Equipments is leading this unique Skin Model shows a section of Human Skin in three dimensional form. Individual skin layers are differentiated, and important structures of the skin such as hair, sebaceous and sweat glands, receptors, nerves and vessels are shown in detail. This Skin Block Model details the Human Skin in 70 times life size. The unique quality Skin Block Model is mounted on baseboard. Demonstrating the anatomy of the Human Skin has never been easier.

```
{ "@context": "https://schema.org/", "@type": "Product", "name": "Skin Block Model", "image": "http://www.educational-equipments.com/images/catalog/product/380894793SkinBlockModelwithlogo.jpg", "description": "Educational Lab Equipments is leading this unique Skin Model shows a section of Human Skin in three dimensional form. Individual skin layers are differentiated, and important structures of the skin such as hair, sebaceous and sweat glands, receptors, nerves and vessels are shown in detail. This Skin Block Model details the Human Skin in 70 times life size. The unique quality Skin Block Model is mounted on baseboard. Demonstrating the anatomy of the Human Skin has never been easier.", "brand": "Educational Lab Equipments", "sku": "5", "gtin8": "5", "gtin13": "5", "gtin14": "5", "mpn": "5", "aggregateRating": { "@type": "AggregateRating", "ratingValue": "5", "bestRating": "5", "worstRating": "0", "ratingCount": "20" } }
```

Educational Lab Equipments,
#449, HSIIDC, Industrial Area, Saha, Haryana
Direct Contact Details  +91-98173-19615  sales@educational-equipments.com
 www.educational-equipments.com